The rechargeable batteries are lead-lead dioxide systems. The dilute sulfuric acid electrolyte is absorbed by separators and plates and thus immobilized. Should the battery be accidentally overcharged producing hydrogen and oxygen, special one-way valves allow the gases to escape thus avoiding excessive pressure build-up. Otherwise, the battery is completely sealed and is, therefore, maintenance-free, leak proof and usable in any position.

GENERAL FEATURES

- Absorbent Glass Mat (AGM) technology for efficient gas recombination of up to 99% and freedom from electrolyte maintenance or water adding.
- I Not restricted for air transport-complies with IATA/ICAO Special Provision A67.
- I UL-recognized component.
- I Can be mounted in any orientation.
- I Computer designed lead, calcium tin alloy grid for high power density.
- Long service life, float or cyclic applications.
- I Maintenance-free operation.
- I Low self discharge.
- I Case and cover available in both standard and flame retardant ABS.

CONSTRUCTION

Component F	ositive plate	Negative plate	Container	Cover	Safety valve	Terminal	Separator	Electrolyte
Raw material	Lead dioxide	Lead	ABS	ABS	Rubber	Copper	Fiberglass	Sulfuric acid

TECHNOLOGY PARAMETER

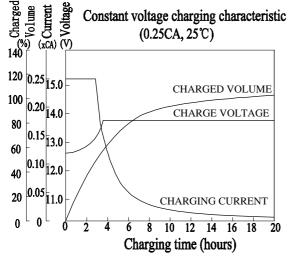
Battery model	6FM75D-X								
Nominal voltage	12V								
Number of cell	6								
Capacity	10hR(7.5A, 10.8V)	5hR(13.4.	A, 10.5V)	1hR(49.5A, 9.60V)				
(25℃)	75Ah		67Ah			49.5Ah			
Dimensions	Length		Width	Height		Total Height			
Difficustoffs	$258\pm1\text{mm}$		166±1mm	206±1mi	n	215±1mm			
Approx. weight	24.0Kg(52.9lbs)								
Internal resistance	Full charged at 25°C: 5.7mOhms								
Self discharge	3% of capacity declined per month at 20°C (average)								
Operating temperature	Discharge		Charge			Storage			
range	-20∼60°C		-10∼60℃			-20∼60°C			
Max. discharge current (25°C)	700A (5s)								
Short circuit current	1800A								

Constant current discharge ratings-amperes at 25°C(77°F)

End Point Volts/Cell	5min	10min	15min	30min	45min	1h	3h	5h	10h
1.60V	228	171	133	79.8	60.5	49.5	21.6	14.2	7.67
1.65V	211	162	127	76.3	55.3	46.8	21.2	14.0	7.65
1.70V	196	152	118	75.1	53.9	46.2	20.8	13.8	7.60
1.75V	185	145	114	71.8	52.6	44.6	20.4	13.4	7.55
1.80V	171	133	109	71.3	52.2	42.8	19.6	13.2	7.50

Constant power discharge ratings-watts per cell at 25 °C(77 °F)

End Point Volts/Cell	5min	10min	15min	30min	45min	1h	2h	3h	5h
1.60V	392	301	239	154	118	94.3	53.4	39.8	26.7
1.65V	383	288	234	149	116	92.2	52.1	38.8	26.5
1.70V	356	278	230	141	109	88.5	50.9	38.5	25.9
1.75V	338	263	216	139	109	85.2	49.7	37.9	25.9
1.80V	324	251	206	138	104	82.9	49.0	37.6	25.7



CHARGING METHODS: Constant voltage charging at 25℃

Standby use: No charging current limit is required

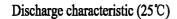
Charging voltage: 13.6--13.8Volts

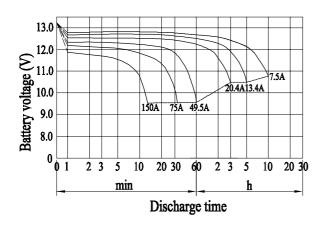
Cyclic use: Maximum charging current: 30% of rated capacity

Charging voltage: 14.4--14.7Volts

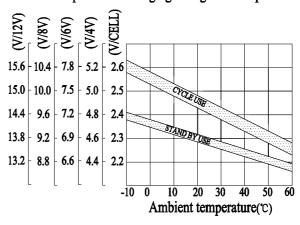
Temperature compensation:

stand by -20mV/° C cyclic use -30mV/° C.

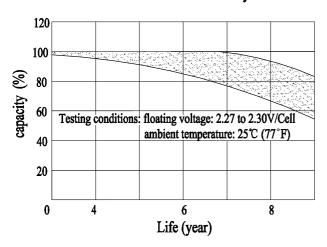




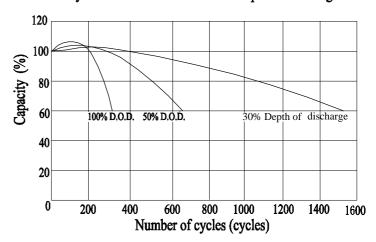
Relationship between charging voltage and temperature



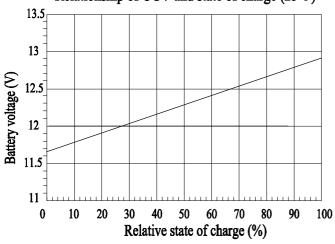
Life characteristics of standby use



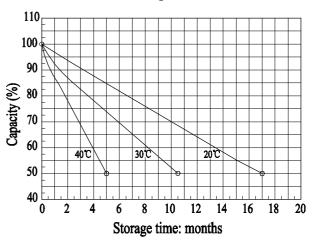
Cycle service life in relation to depth of discharge



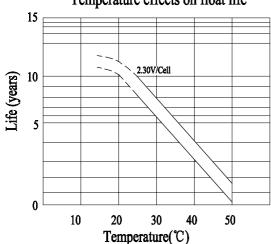
Relationship of OCV and state of charge (25°C)



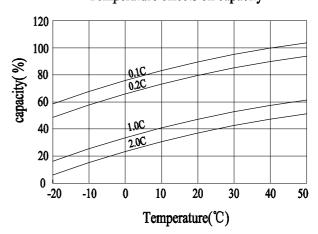
Self-discharge characteristic



Temperature effects on float life



Temperature effects on capacity



Battery and terminal dimensions

